UNITED STATES SECURITIES AND EXCHANGE COMMISSION

Washington, D.C. 20549

FORM 8-K

CURRENT REPORT
Pursuant to Section 13 or 15(d)
of the Securities Exchange Act of 1934

Date of Report (Date of earliest event reported): September 28, 2021

CATALYST BIOSCIENCES, INC.

(Exact name of registrant as specified in its charter)

Delaware (State or other jurisdiction of incorporation) 000-51173 (Commission File Number) 56-2020050 (IRS Employer Identification No.)

611 Gateway Blvd, Suite 710, South San Francisco, CA 94080 (Address of principal executive offices)

(650) 871-0761 gistrant's telephone number, including area code)

Not Applicable (Former name or former address, if changed since last report.)

Check the appropriate box below if the Form 8-K filing is intended to simultaneously satisfy the filing obligation of the registrant under any of the following provisions:

Written communications pursuant to Rule 425 under the Securities Act (17 CFR 230.425)

or or		
	Written communications pursuant to Rule 425 under the Securities Act (17 CFR 230.425)	
	Soliciting material pursuant to Rule 14a-12 under the Exchange Act (17 CFR 240.14a-12)	
	Pre-commencement communications pursuant to Rule 14d-2(b) under the Exchange Act (17 CFR 240.14d-2(b))	
	Pre-commencement communications pursuant to Rule 13e-4(c) under the Exchange Act (17 CFR 240.13e-4(c))	
Securities registered pursuant to Section 12(b) of the Act:		

Trading Name of each exchange
Title of each class Symbol(s) on which registered

Common Stock CBIO Nasdaq

Indicate by check mark whether the registrant is an emerging growth company as defined in Rule 405 of the Securities Act of 1933 (§ 230.405 of this chapter) or Rule 12b-2 of the Securities Exchange Act of 1934 (§ 240.12b-2 of this chapter).

Emerging growth company \square

If an emerging growth company, indicate by check mark if the registrant has elected not to use the extended transition period for complying with any new or revised financial accounting standards provided pursuant to Section 13(a) of the Exchange Act. \Box

tem 7.01 Regulation FD Disclosure.

On September 28, 2021, Catalyst Biosciences, Inc. (the "Company") posted an update to its corporate presentation (the "Presentation") on its website, in:catalystbiosciences.com/presentations-events. A copy of the Presentation is attached hereto as Exhibit 99.1.

The information in this Item 7.01 of this Current Report on Form 8-K (including Exhibit 99.1) is being furnished and shall not be deemed "filed" for purposes of Section 18 of the Securities Exchange Act of 1934, as amended (the "Exchange Act"), or otherwise subject to the liabilities of that section. The information in this Current Report shall not be deemed incorporated by reference in any filing under the Securities Act of 1933, as amended, or the Exchange Act, except as expressly set forth by specific reference in such a filing.

Item 9.01 Financial Statements and Exhibits.

(d) Exhibits

Exhibit No.

Description

99.1 <u>Presentation slide deck.</u>

104 Cover Page Interactive Data File (formatted as Inline XBRL).

SIGNATURES

Pursuant to the requirements of the Securities Exchange Act of 1934, the registrant has duly caused this report to be signed on its behalf by the undersigned hereunto duly authorized.

CATALYST BIOSCIENCES, INC.

Date: September 28, 2021

/s/ Clinton Musil Clinton Musil Chief Financial Officer

CATALYST BIOSCIENCES

Corporate Overview 28 September 2021

CatalystBiosciences.com

Forward looking statements

Certain information contained in this presentation and statements made orally during this presentation substantial risks and uncertainties. All statements included in this presentation, other than statement looking statements. Forward-looking statements include, without limitation, statements about the pro "Company") and the benefits of its protease engineering platform, potential commercial opportunities potential to treat hemophilia subcutaneously; plans to enroll the Crimson 1 Phase 3 registration stud bleed data for this study; plans to enroll the MAA Phase 1/2 study of MarzAA and report PK and trea and advantages of the Company's complement product candidates, including CB 2782-PEG as a pc a potential treatment for CFI deficiency, and complement degraders; plans for the Company's collaboration candidates, and plans to enroll the CB 4332 observational trial and to condition to the CB 4332 observational trial and to condition the CB 4332 observational trial and the CB 4332 observationa

Actual results or events could differ materially from the plans, intentions, expectations and projection Various important factors could cause actual results or events to differ materially, including, but not li delayed or terminated as a result of COVID-19 and other factors, that trials may not have satisfactor from earlier trials, that the Company will need to raise additional capital, which may not be available develop or manufacture the Company's products will be higher than anticipated, including as a resul from COVID-19 and other factors, the risk that Biogen will terminate its agreement with the Company Factors' section of the Company's Annual Report on Form 10-K filed with the Securities and Exchan filed with the SEC on August 5, 2021, and in other filings with the SEC. The forward-looking stateme of the date of this presentation and the Company does not assume any obligation to update any forv



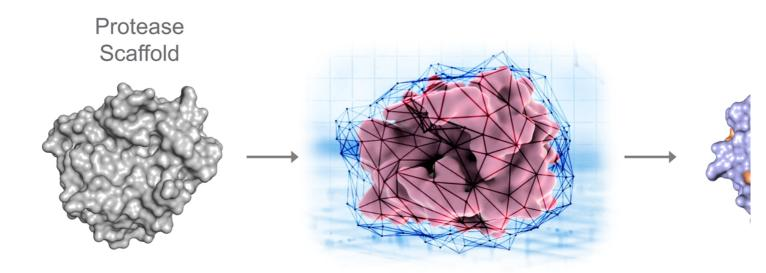
The Protease Medicines Company

Harnessing the catalytic power of proteases

- Novel differentiated medicines
- Robust complement portfolio
- Clinical-stage assets
- Unique expertise in protease engineering

Catalyst protease platform Unique expertise enables design of optimized & diff

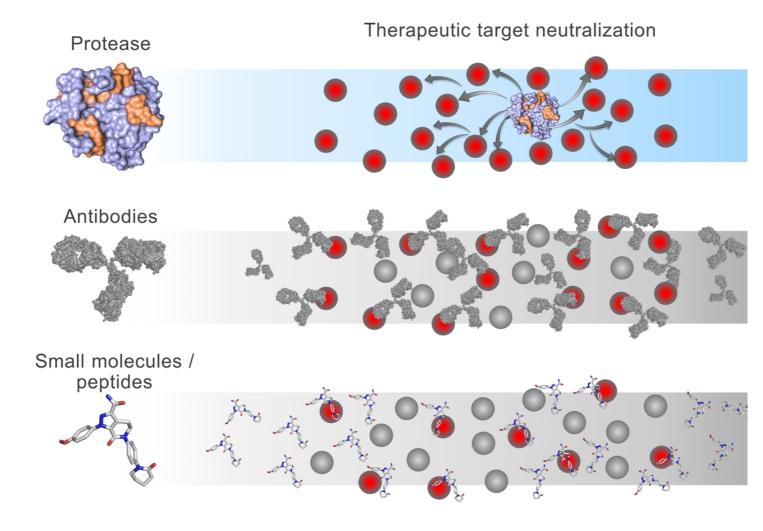
Discovery Platform



- Structure Guided Design
- Molecular Evolution
- **Solution** Engineered Regulation
- Pharmacokinetic Impro

Proteases are ideal for high abundancy ta

A better way to regulate biological processes compared



Pipeline

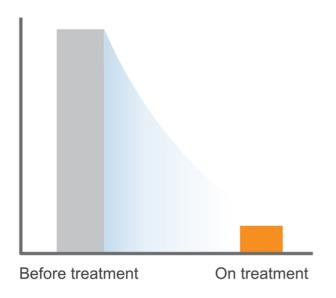
Hemostasis SQ Marzeptacog alfa (FVIIa) "MarzAA" Hemophilia A or B with inhibitors – ToB FVIID/Glanzmann/Hemlibra – ToB	R	P(
Complement		
IVT CB 2782-PEG C3 degrader for Dry AMD Biogen.		
SQ CB 4332 Enhanced CFI (ConFirm)		
C3b/C4b degraders		
C3a/C5a degraders		
Hemostasis		
SQ Dalcinonacog alfa (FIX) "DalcA" Hemophilia B		
CB 2679d-GT Hemophilia B FIX Gene Therapy		

Catalyst protease platform

Validated across three programs

Marzeptacog alfa (activated)

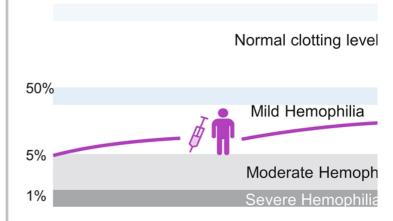
90% reduction in annualized bleed rate





Dalcinonacog alfa

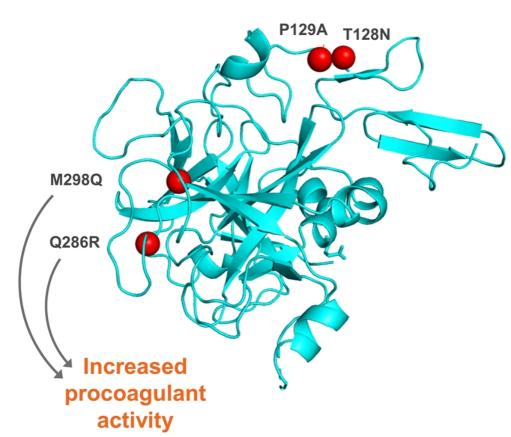
Achieved sustained & high target levels of FIX





Marzeptacog alfa (activated) – MarzAA: SC

Designed to address a clear unmet need in hemophilia &



9-fold higher ac

- + Potency allows f
- + NovoSeven RT i

Preclinical effic

+ HA mouse after

P2 proof of con with inhibitors -

+ 46 patients treat 3 SQ doses/day

Multiple regulat

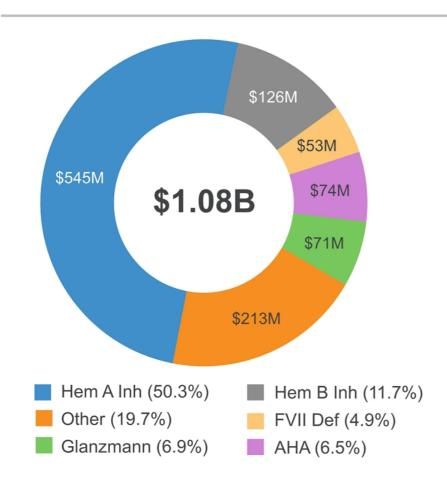
+ FTD: HA/HB witl

+ ODD: HA/HB wit

SQ MarzAA is a large commercial opportu

Global NovoSeven sales breakdown by indication (2020)

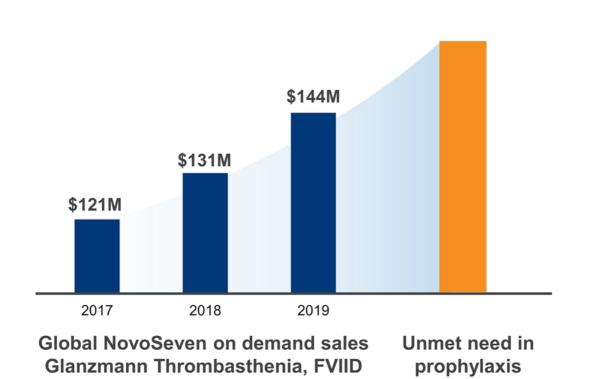
SQ MarzAA



- + SQ is patiento fast & e
- + Ideal for posices access iss
- Long half-l control of l
- In vitro dat Hemlibra[®]
- Prophylaxi

© Catalyst Biosciences Source: Adivo Associates market research; Catalyst Biosciences market research. Data on file.

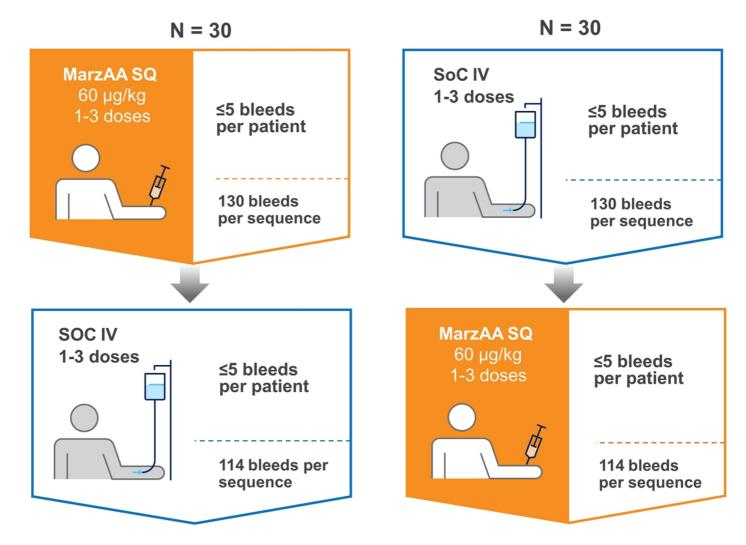
MarzAA could provide SQ prophylaxis for



Source: Catalyst Biosciences, Adivo Associates Market Research, Data on file. *Note: 2019 estimate patients may have multiple bleeding events per year needing factor treatment

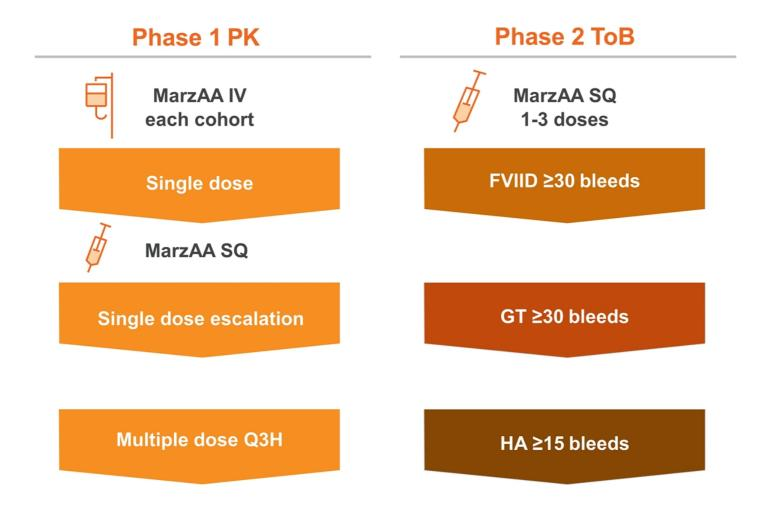
Crimson 1 Phase 3 study: Treatment of ep

Hemophilia A or B with inhibitors, ABR ≥ 8



MAA-202 Phase 1/2 study design

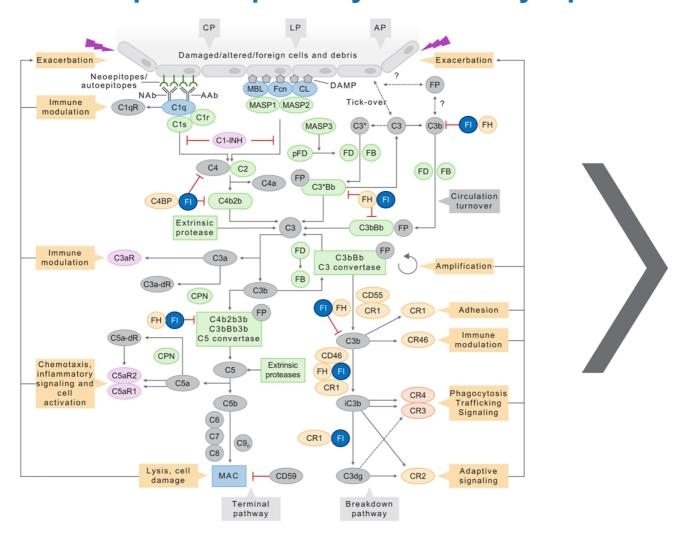
FVII deficiency, Glanzmann Thrombasthenia and H/



[©] Catalyst Biosciences

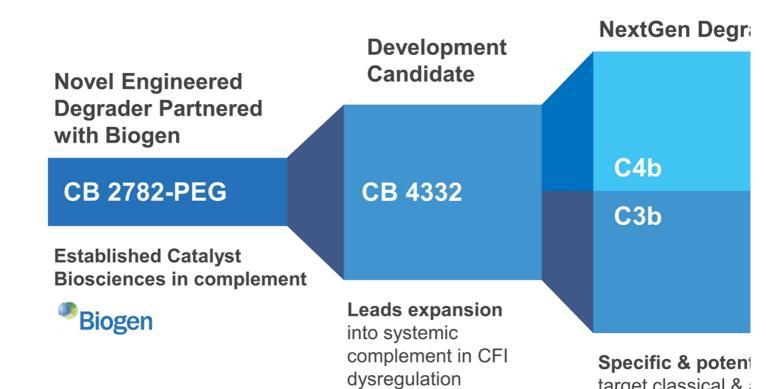
Growing Complement Pathw Protease Platform

Complement is a perfect fit to develop pro The complement pathway is driven by a protease ca



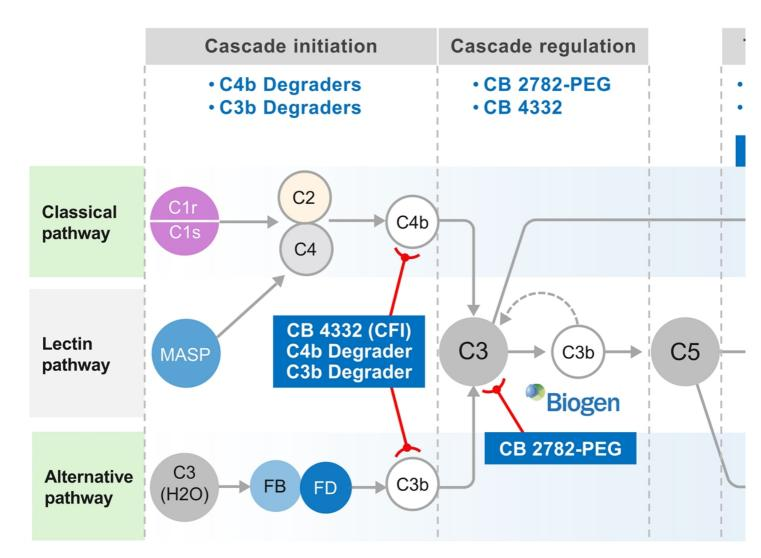
© Catalyst Biosciences Source: Figure adapted from Mastellos et al., Clinical promise of next-generation complement then

Multiple, high-value complement program



target classical & complement disor large-market pote

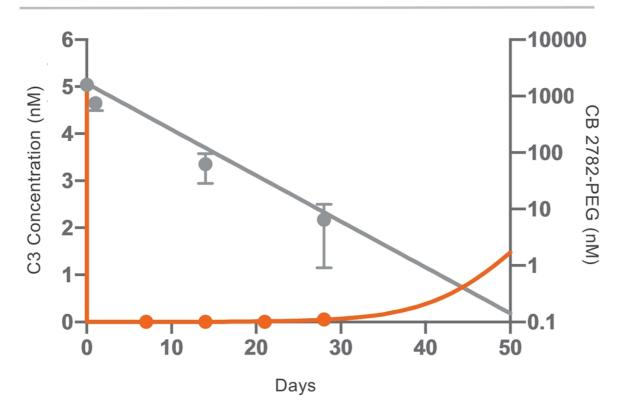
Unique targeted approach to complement



[©] Catalyst Biosciences

CB 2782-PEG: Best-in-class C3 degrader f Protease advantage demonstrated *in vivo*

CB 2782-PEG degrades C3 levels in the eye for at least 28 days in a non-human primate model



CB 2782-PEG: Long acting anti-C3 proteas

Geographic atrophy is a high unmet need

- Advanced stage of dry age-related macular degeneration (dAMD)
- dAMD affects ~1M people in the US & >5M WW, no currently approved therapy
- + Global market ~ >\$5B
- + C3 is a clinically validated target (randomized P2) for dAMD

Best-in-class C3 degrader for dry AMD

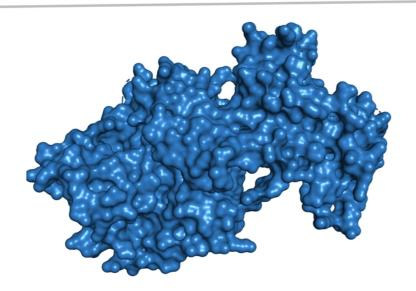
- + Generated from Catalyst's proprietary protease engineering platform
- Potent, selective & long act degrades C3 into inactive fragments
- + NHP PK & PD data* predic best-in-class human intrav dosing 3 or 4 times a year

© Catalyst Biosciences

*Furfine et al. ARVO 2019

CB 4332: SQ Enhanced Complement Factor

Development candidate to restore regulation



- + Engineered for an extended half-life
 - + Once weekly SQ therapy no PEG
- + In vitro & ex vivo activity comparable to native CFI
 - + Classical & alternative pathway regulation
- + High yield production process

© Catalyst Biosciences

¹Bienaime et al. Kidney Int. 2010; ²Ferreira et al. Nefrologia. 2016; Note: CFI = Complement factor

CB 4332: To address CFI deficiency at the Designed to provide unique advantages

Unmet needs in CFI deficiency

Blocks complement-initiated cell destruction in the circulation

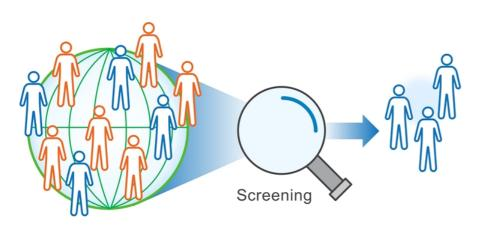
Directly addresses root cause of disease

Addresses extravascular hemolysis

Preserves normal immune functions, e.g. to fight off infections

Convenient weekly SQ administration

Screening & natural history of disease stu ConFirm & ConFidence: preparing for Phase 1/2



Identifies Target Popula Study / Discovers Undia

ConFirm study



ConFldence st

Prospective Clin of CFI-Deficient

- Identification of CFI-deficient patients & key investigate
- **ODISCOVER UND LA SENSO DISCOVER UND LA SENS**

CB 4332: Phase 1/2 - First in human study

Study parts

Single Ascending Doses (N = up to 12)

Multiple Ascending Doses (N = up to 9)

Extended treatment to assessproof of concept
(N = up to 15)

Study design

- + Phase 1 open-label, s& extended duration r
- + Population: CFI-defici

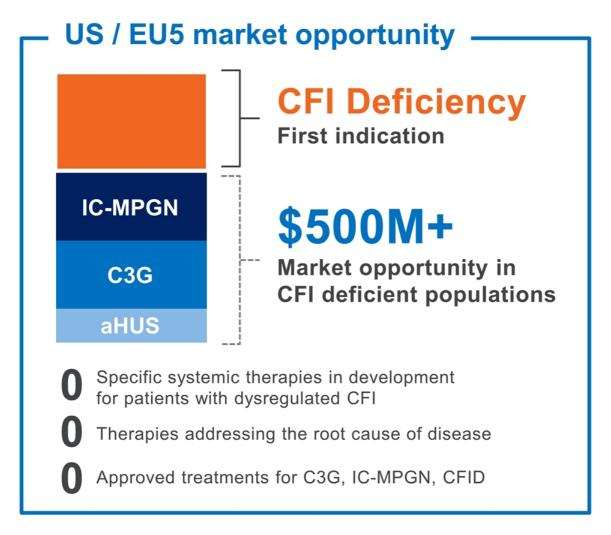
Proposed starting c

+ 0.5 mg/kg

Goals

- + Safety & tolerability
- + PK characterization
- + Assessment of compl Bb/FB ratio, iC3b, C3
- + Establish a Recomme the CFI normal range

Diseases with CFI mutations have tremend



G

Recur

infect

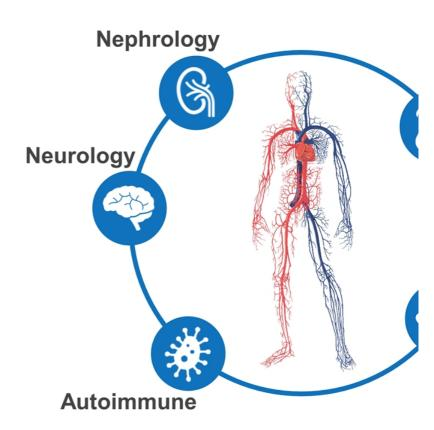
C3G

Note: aHUS : Glomerulopa Glomerulone

Bresin *et al.* JASN 2013; Fremeaux-Bacchi *et al.* ASN 2013; Rui-Ru *et al.* J Rare Dis Res 2018; Si Immunol 2016; Hou *et al.* Kidney Int 2014; Alba-Domiguez *et al.* J Rare Dis Res 2012. El Sissy *et* 2019; Naesens *et al.* J Allergy & Clin Immunol. 2020; Yan *et al.* Clin Epi 2020; Smith *et al.* Nature 2010; CBIO KOL interviews

Our protease platforms are tailored to spe Tuning functionality to restore complement homeos

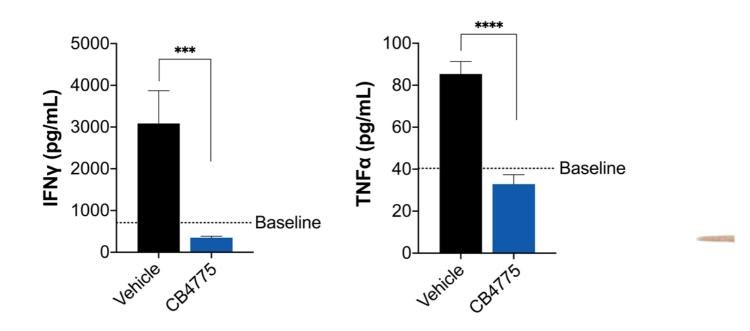




C3b/C4b degraders significantly reduce in Significantly decrease in inflammatory markers invo

Inflammatory markers in IgA nephropathy

Rat model



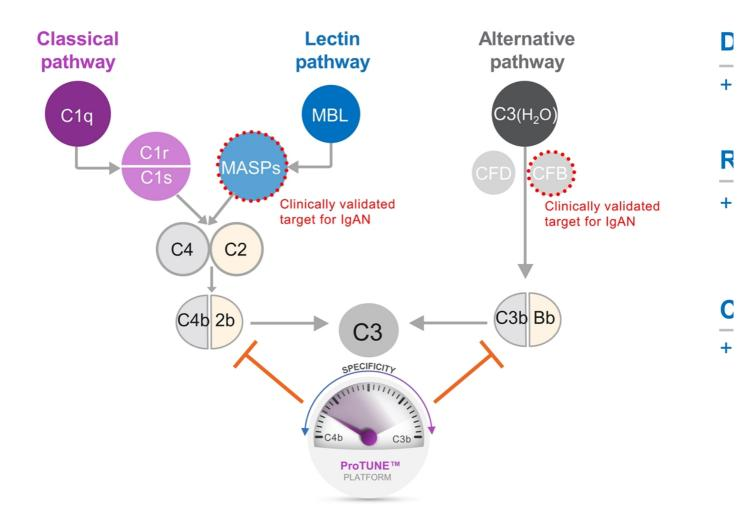


Reduction of IFNy & TNF α involved in kidney damage & prote

© Catalyst Biosciences

1. Yano, N. *et al.* Phenotypic Characterization of Cytokine Expression in Patients With IgA Nephror Th1/Th2 predominance & proinflammatory cytokines determine the clinicopathological severity of ly Values are mean +/- SEM, ***p<0.001 using One Way or Two-way ANOVA.

C3b/C4b degraders for IgA nephropathy p <u>Dual</u> targeting of alternate & lectin pathways

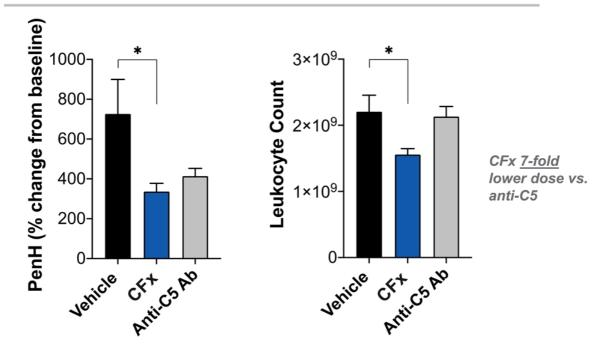


© Catalyst Biosciences 1. Medjeral-Thomas et al. Kidney International Reports (2018); 2. Bi et al. BMC Nephrology (2019)

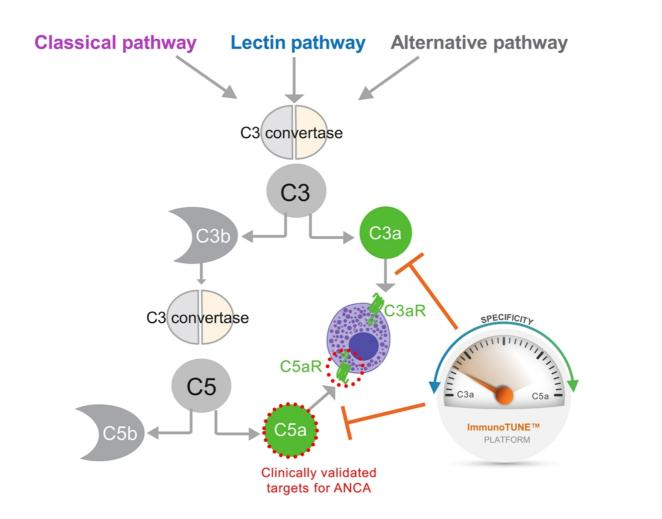
C3a/C5a degraders: Acute LPS-induced A CFx improves respiratory function & reduces cell in

Respiratory functions & cell infiltration at 24 h

Mou



C3a/C5a degraders: Potential for ANCA-A Dual targeting of both C3a & C5a with one protease



Diffe

+ De C5

+ Ma C5

Ratio

+ Bo

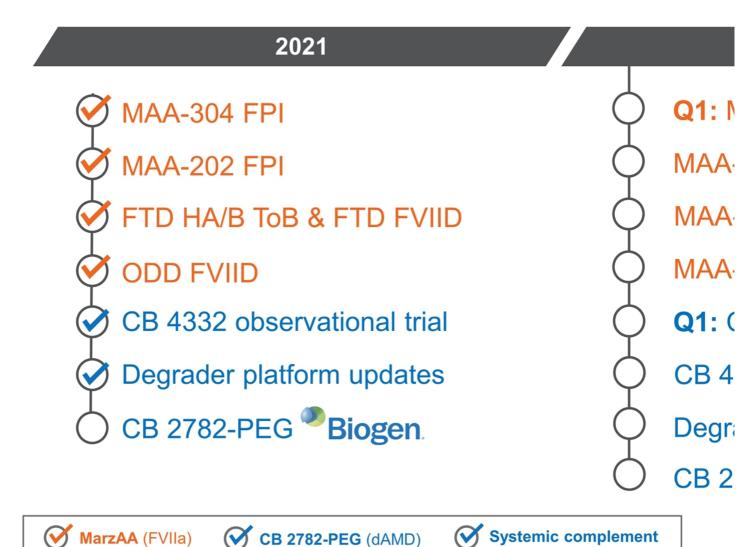
Clini

+ Inh ins AN

© Catalyst Biosciences

1. S. Moiseev et al. British Society for Immunology, Clinical and Experimental Immunology (2020);

Milestones



[©] Catalyst Biosciences

THANK YOU

Nasdaq: CBIO

CatalystBiosciences.com